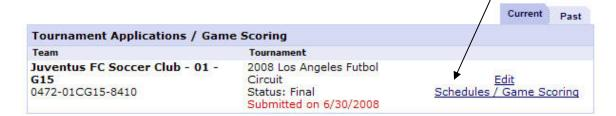
2010 Los Angeles Fútbol Circuit

Posting Online Game Results Instructions

- 1. Log in using you Head Coach or Team Manager Username and password (only Head Coaches or Team Managers have this access to the system)
- 2. Click on My Account to refresh this page

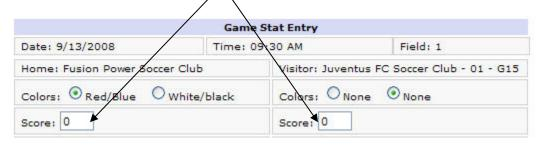
3. Under the *Tournament Applications/Game Scoring* box click on *Schedules/Game Scoring* link for the team/tournament you want to make changes for. This will open the team bracket and results page.



4. Under your most recent game click the blank *Score* box. This will open a "pop-up box". Please remove any software "pop-up" blockers

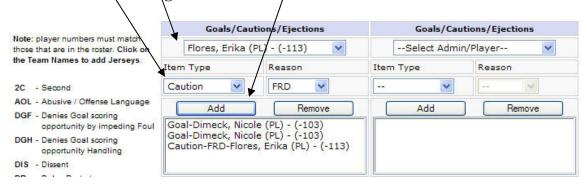
				Bracket - Saturday, September 15, 2000						
Game#	Venue	Time	Field	Group	Home Team	Score		Away Team	Score	Referee Performance
1647 Print Roster	Fulton MS	09:30 AM	1	A3 vs A1	Fusion Power Soccer Club		vs.	Juventus FC Soccer Club - 01 - G15	*	Rate

5. This new window is the Game Stat Entry. Begin by inputting the final score for each team in the score box.

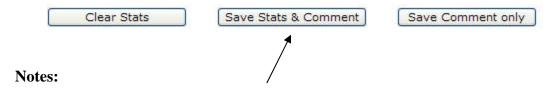


6. INPUTING GOAL SCORERS, CAUTIONS AND EJECTIONS

In the select admin/player dropdown window select and highlight the name of the goal scorer. Under the Item Type highlight if this player scored a goal, own goal, received a caution, ejection, or injury. If the player scored more than once or has more than one item under his/her name repeat this step. If the player has a caution or ejection, then select the reason in the Reason dropdown window. There is a list of reasons codes to the left of the box. Clicking the add button.



7. Finalize by clicking on the Save Stats and Comment box.



- 1. If both team coaches enter conflicting results, the official referee report will be utilized to resolve the conflict.
- 2. Please enter your results within 24 hours after your game is played.
- 3. No need to add referee names in the comment box. The referee feature is not activated.